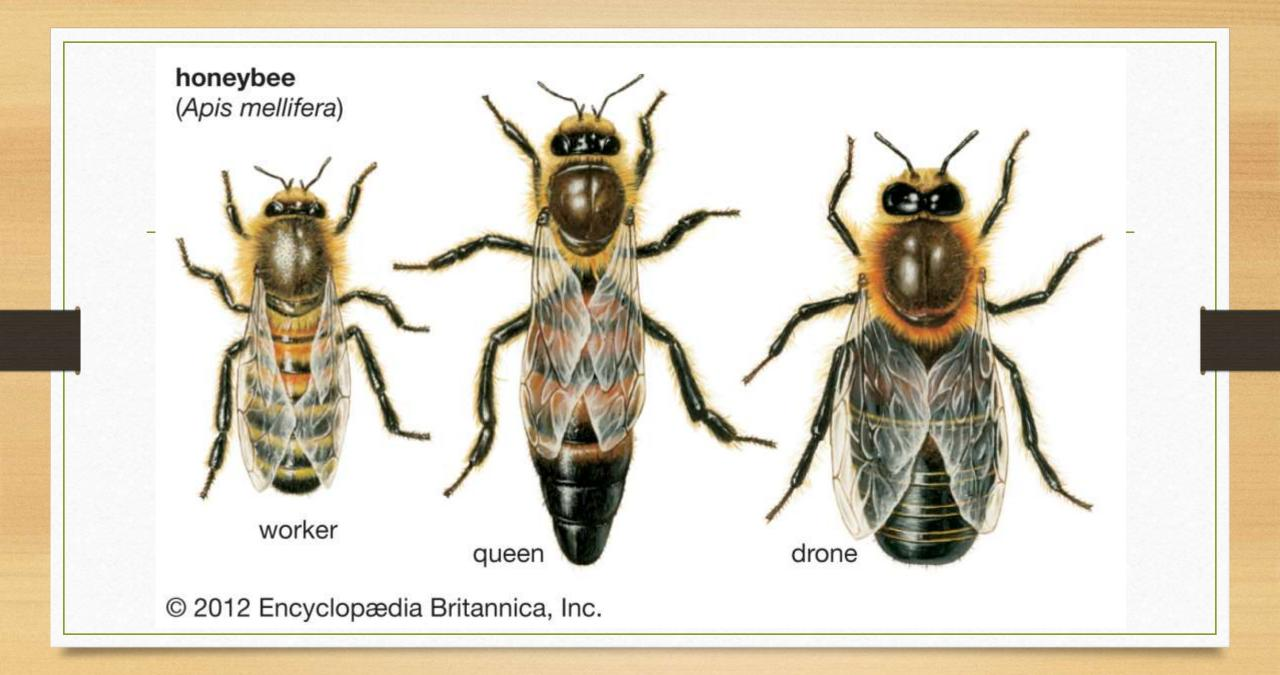



Life Cycle and Jobs

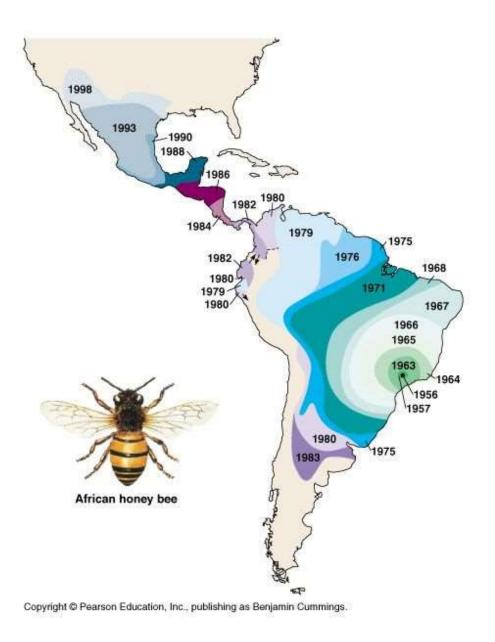


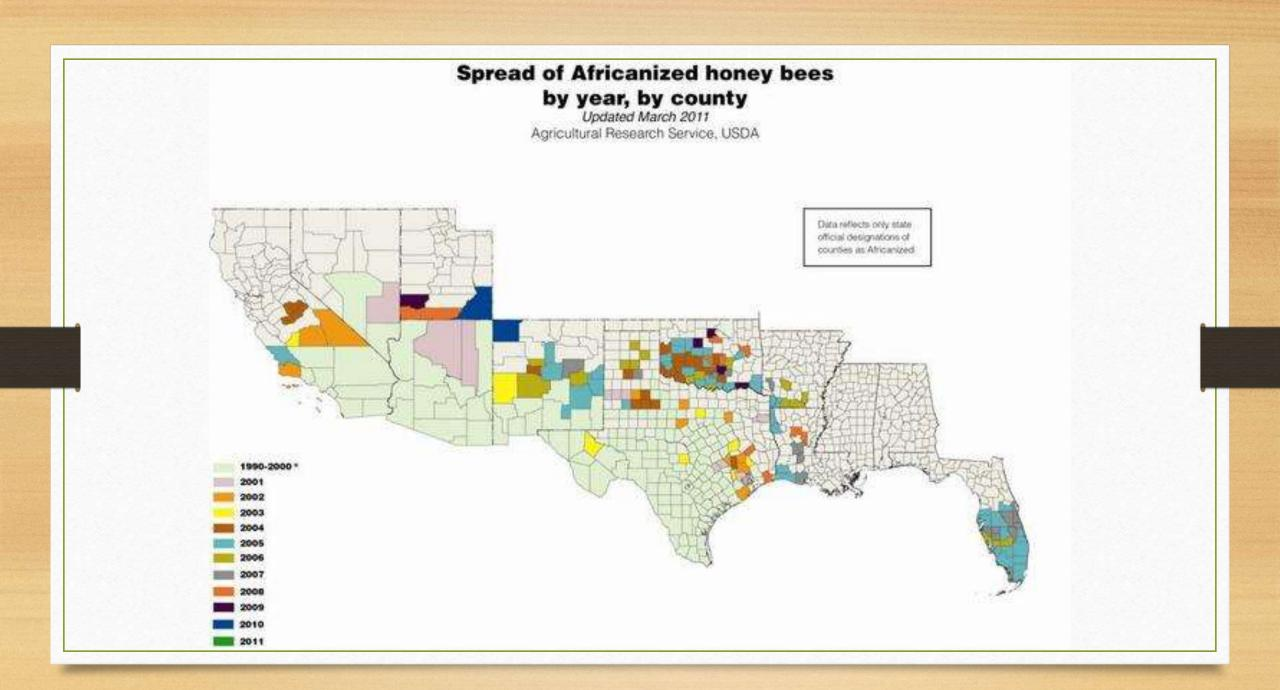






- Africanized Honey Bees (AHB)
- Accidental Release 1956
- Entered USA in 1990
- Still Spreading Today

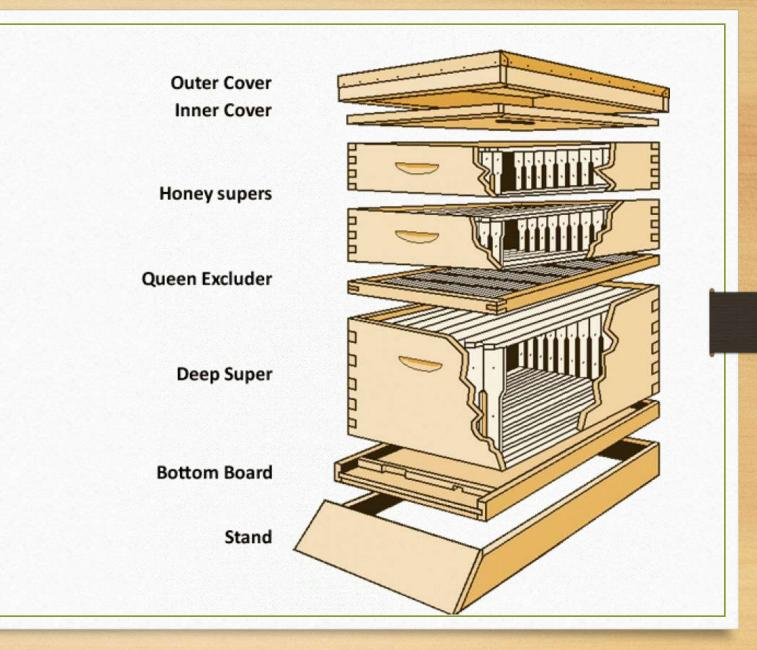




Interesting facts about the Honey Bee

- All worker bees are female
- A queen is the largest bee in the hive. She can lay up to 2,000 eggs per day, twice her own body weight per day.
- Honey bees have five eyes
- Bees have been producing honey for at least 150 million years
- Honey stored in air tight containers never spoils. Sealed honey vats found in King Tut's tomb still contained edible honey, despite over 2,000 years beneath the sands.
- To make honey, bees drop the collected nectar into the honeycomb and then evaporate it by fanning their wings.
- 80% of the pollination of the fruits, vegetables and seed crops in the U.S. is accomplished by honeybees.

The Langstroth Beehive



Langstroth Hive, Frames, Queen Excluder and Entrance Reducer









Screen Bottom, Inner Cover and Outer Cover









Warre Behive

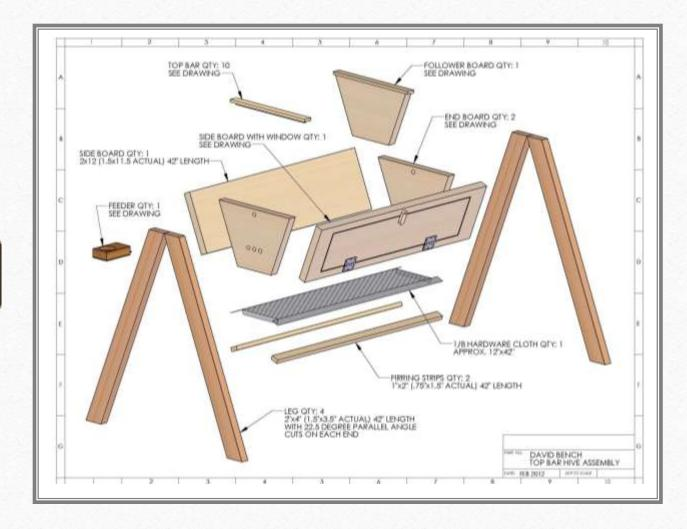


Bees Do Not Read Instructions



Break Time





Top Bar Hives

Top Bar
Side Boards
End Boards
Follower Board
Screen or Solid Bottom
Observation Side
Hinged Top

Hinged Top and End Entrance



They Build The Comb on the Bars







What Do You Need To Get Started

•Bottom Board

•2 Deep Brood Chambers

- •1 Medium Supper
- •Deep Frames

•Medium Frames

•Inner Cover

•Outer Cover

•Queen Excluder



Feeders

•Many Types of Feeders To Choose From



Smoker,

There Is An Art To Lighting A Smoker



Personal Protective Gear (PPG)



Some Of The Tools You Will Need



Your New Bees



Nucs (Nucleus) Or Packages



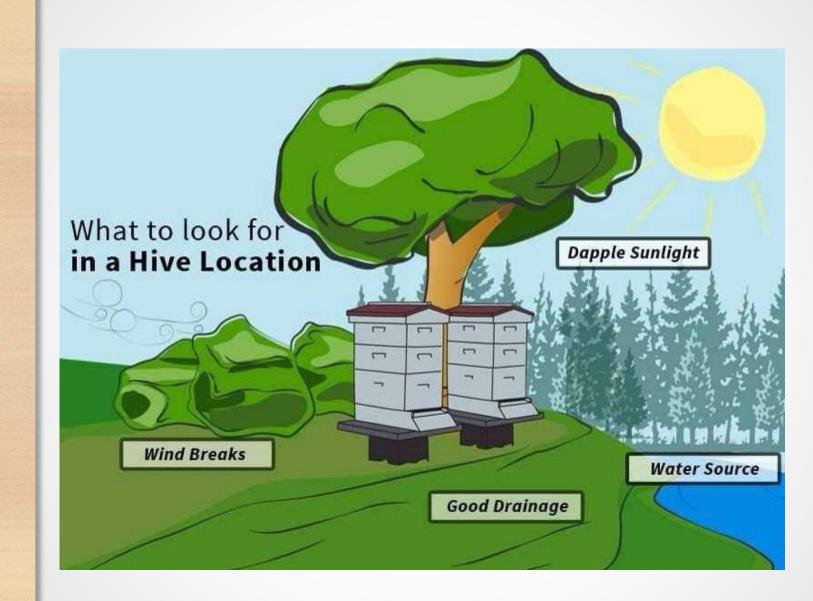
Buy Established Colony



First Year Budget

Hive	\$265
Bees	\$250
Ancillary Equipment	\$280
Personal Protective Gear	\$180
Tools	\$185
Feed	\$45
Other	\$250
Total	\$1,455

Choosing A Location





How Much Time Is Required

The time it takes is affected by many factors and these are rough estimates and your time will vary

•Hive Inspection should be bout 15 to 20 minutes for first hive and 10 minutes for each additional hive every 1 or 2 weeks

•Add 10 minutes for feeding time as needed

•Treating for mites 10 minutes per hive per treatment for mites. The number of treatments varies depending on type of treatment used

•Honey removal or adding additional supers about 10 to 20 minutes per hive

•Additional time for preparation and other non hive activities should average about two hours each month with some months require more

Plan on about 8 to 10 hours per month. As your experience grows the time requirement may diminish somewhat

What Are The Benefits Of Having Bees



Pollen and Propolis



Agriculture Property Tax Valuation

Pollination Contracts For Agriculture





Small Hive Beetle






Varroa Destructor





Resources



YouTube

- The National Honey Show
- Inside The Hive TV
- David Burns

Web Sites

- <u>http://entnemdept.ufl.edu/hon</u> <u>ey-bee/</u>
- Honey Bee Health Coalition
- <u>http://scientificbeekeeping.co</u> <u>m/</u>
- https://honeybeehealthcoalitio n.org/